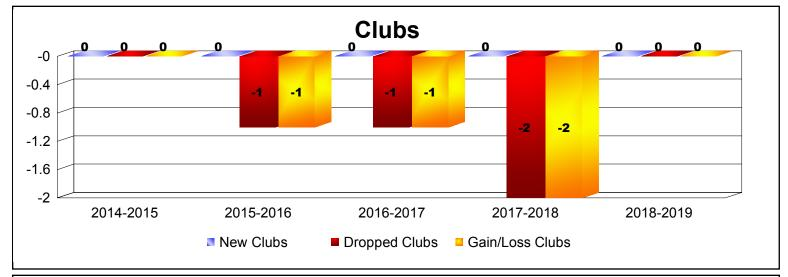
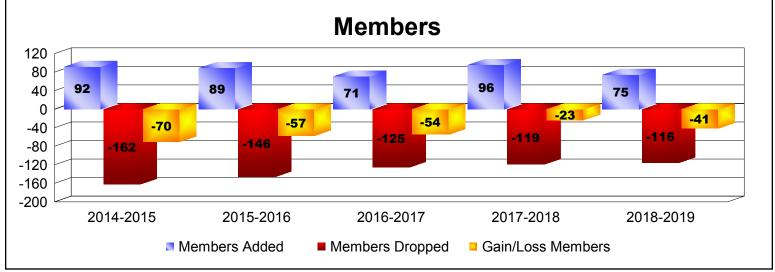
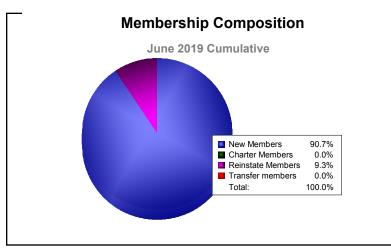
District 14 U

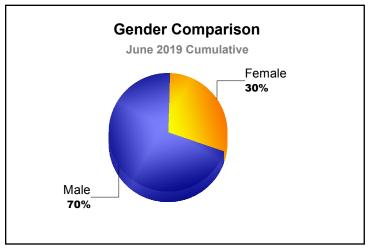
As of June 2019 Cumulative

Year	New Clubs	Dropped Clubs	Gain/ Loss Clubs	New Members	Charter Members	Reinstate Members	Transfer Members	Total Member Added	Total Members Dropped	Gain/ Loss Members
2014-2015	0	0	0	73	4	9	6	92	-162	-70
2015-2016	0	-1	-1	79	2	3	5	89	-146	-57
2016-2017	0	-1	-1	62	1	5	3	71	-125	-54
2017-2018	0	-2	-2	80	1	4	11	96	-119	-23
2018-2019	0	0	0	68	0	7	0	75	-116	-41
Average	0	-1	-1	72	2	6	5	85	-134	-49









MBR0065 Page 1 of 1 10/3/2019 3:06:56PM